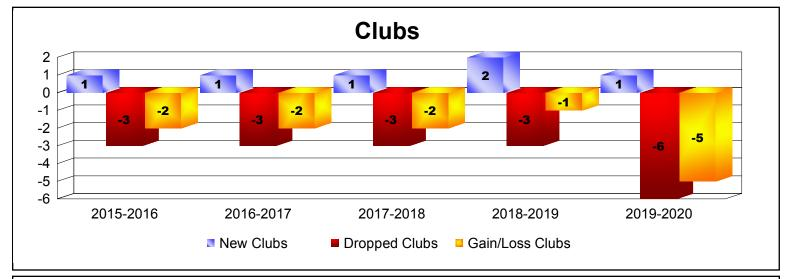
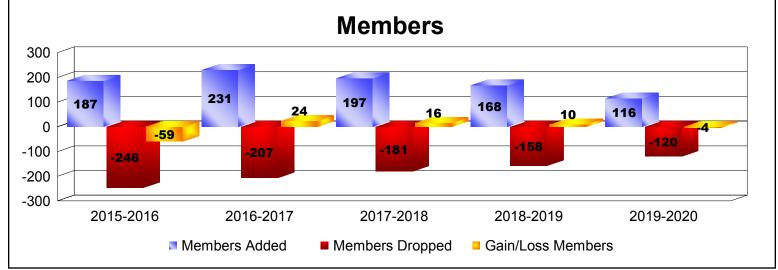
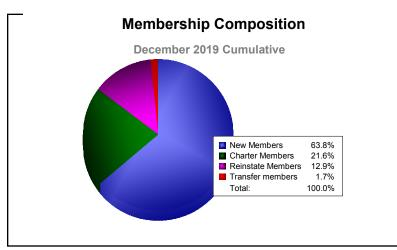
District 19 A

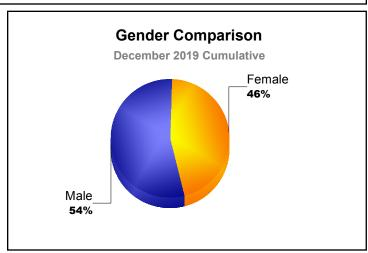
As of December 2019 Cumulative

Year	New Clubs	Dropped Clubs	Gain/ Loss Clubs	New Members	Charter Members	Reinstate Members	Transfer Members	Total Member Added	Total Members Dropped	Gain/ Loss Members
2015-2016	1	-3	-2	144	30	9	4	187	-246	-59
2016-2017	1	-3	-2	183	31	9	8	231	-207	24
2017-2018	1	-3	-2	163	26	4	4	197	-181	16
2018-2019	2	-3	-1	100	54	10	4	168	-158	10
2019-2020	1	-6	-5	74	25	15	2	116	-120	-4
Average	1	-4	-2	133	33	9	4	180	-182	-3









MBR0065 Page 1 of 1 1/6/2020 4:35:30AM